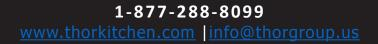


BRINGING LUXURY & INNOVATION TO THE COMFORT OF YOUR OWN











Thor Kitchen is proud to offer you the experience to cook food like a true chef with our professional style appliances. With innovation, quality and performance, we can help you build a dream kitchen that brings excitement to your home.



STANDARDIZED QUALITY

- Every Thor Kitchen product is **CSA** certified.
- Wine coolers are Intertek (ETL) certified.
- Thor Kitchen ensures that every product is manufactured with 8 different safety and quality standard tests.
- We aim to provide affordable, professional style appliances to the general public. We want to give you an enjoyable cooking experience with our products.

KEY RANGE PARTS & FEATURES



HEAVY DUTY CONTINUOUS GRATES Each grate is one single piece that can handle any size of cookware




GAS VALVE IS SOURCED FROM SPAIN



15,000 BTU SEALED DUAL BURNER Powerful dual burner with Extra Low

650 BTU Simmer Function



BLUE PORCELAIN OVENINTERIOR Adding beauty & pleasure to your baking experience Reverse Direction Convention Fan Provides controlled heat distribution for delicate baking



USA MADE THERMOSTATS



18,000 BTU SEALED SINGLE BURNER A high powered burner designed to accommodate even the largest cookware Automatic Re-Ignition if the burner flame extinguishes



HEAVY DUTY HANDLE For professional style and functionality



USA MADE SURFACE IGNITOR



INFRARED BROIL BURNER High-End broiler radiates the heat to sear your food & seal in the juices



GAS RANGES

HRG3080U 30-Inch Professional Stainless Steel Gas Range





Black Porcelain Drip Pan On Cook Top Blue Porcelain Oven Interior Heavy Duty Continuous Cast Iron Cooking Grates Automatic Re-Ignition Safety Feature Reverse Direction Commercial Convention Fan Two (2) Halogen Oven Interior Lights Thermostatically Controlled Oven Heating System CSA Certified ABS Control Knobs CSA Certified ABS Control Knobs CSA Certified Unit BURNER PERFORMANCE Total Number of Range Top Burners 4 Burners Front Left Sealed Single Burner BTU 18,000 Front Right Sealed Dual Burner BTU 15,000 * Extra Low Simmer Function BTU 650 Rear Left Sealed Single Burner BTU 12,000 Rear Right Sealed Single Burner BTU 12,000 OVEN PERFORMANCE Oven Capacity 4.2 Cu. Ft. U-Shaped Stove Burner BTU 12,000 OVEN PERFORMANCE Oven Capacity 4.2 Cu. Ft. U-Shaped Stove Burner BTU 22,000 Oven Broil Burner BTU 13,000 TECHNICAL DETAILS Fuel Type Natural Gas / LP (See Accessory) Electrical Requirements 120V Circuit Breaker (A) 15 or 20 A Frequency (Hz) 60 Hz DIMENSION & WEIGHT Product Dimension (W x D x H) (in) 29 ¹⁵ / ₁₆ x 26" x 35 ½" Required Cutout Size (W x D x H) (in) 30 ½" x 24"-25" x 35 ½" Required Cutout Size (W x D x H) (in) 30 ½" x 24"-25" x 35 ½" Required Cutout Size (W x D x H) (in) 30 ½" x 24"-25" x 35 ½" Required Cutout Size (W x D x H) (in) 30 ½" x 24"-25" x 35 ½"	FEATURES			
Heavy Duty Continuous Cast Iron Cooking GratesAutomatic Re-Ignition Safety FeatureReverse Direction Commercial Convention FanTwo (2) Halogen Oven Interior LightsThermostatically Controlled Oven Heating SystemCSA Certified ABS Control KnobsCSA Certified JuntBURNER PERFORMANCETotal Number of Range Top Burners4 BurnersFront Left Sealed Single Burner BTU18,000Front Right Sealed Dual Burner BTU15,000* Extra Low Simmer Function BTU650Rear Left Sealed Single Burner BTU12,000Rear Left Sealed Single Burner BTU12,000Rear Left Sealed Single Burner BTU12,000Oven Capacity4.2 Cu. Ft.U-Shaped Stove Burner BTU22,000Oven Broil Burner BTU12,000Rear Left Sealed Single Burner BTU22,000Oven Broil Burner BTU20Electrical Requirements120VCircuit Breaker (A)15 or 20 AFrequency (Hz)60 HzDIMENSION & WEIGHTProduct Dimension (W x D x H) (in)29 15/16" x 26" x 35 ½"Product Net Weight200 lbs.ACCESSORIES (NOT INCLUDED)	Black Porcelain Drip Pan On Cook Top			
Automatic Re-Ignition Safety FeatureReverse Direction Commercial Convention FanTwo (2) Halogen Oven Interior LightsThermostatically Controlled Oven Heating SystemCSA Certified ABS Control KnobsCSA Certified Unit BURNER PERFORMANCE Total Number of Range Top Burners4 BurnersFront Left Sealed Single Burner BTU18,000Front Right Sealed Dual Burner BTU15,000* Extra Low Simmer Function BTU650Rear Left Sealed Single Burner BTU12,000Rear Right Sealed Single Burner BTU12,000OVEN PERFORMANCEOven Capacity4.2 Cu. Ft.U-Shaped Stove Burner BTU13,000 TECHNICAL DETAILS Fuel TypeNatural Gas / LP (See Accessory)Electrical Requirements120VCircuit Breaker (A)15 or 20 AFrequency (Hz)60 Hz DIMENSION & WEIGHT Product Dimension (W x D x H) (in)29 $\mathbf{^{15}/_{16}}$ "x 26" x 35 ½"Required Cutout Size (W x D x H) (in)30 ½" x 24"-25" x 35 ½"Product Net Weight200 Ibs.ACCESSORIES (NOT INCLUDED)Stainless Steel Island TrimLiquid Propane Gas Conversion KitHigh Altitude Conversion Kits for LP/Natural Gas	Blue Porcelain Oven Interior			
Reverse Direction Commercial Convention FanTwo (2) Halogen Oven Interior LightsThermostatically Controlled Oven Heating SystemCSA Certified ABS Control KnobsCSA Certified MBS Control KnobsCSA Certified UnitBURNER PERFORMANCETotal Number of Range Top Burners4 BurnersFront Left Sealed Single Burner BTU18,000Front Right Sealed Dual Burner BTU15,000* Extra Low Simmer Function BTU650Rear Left Sealed Single Burner BTU12,000OVEN PERFORMANCEOven Capacity4.2 Cu. Ft.U Sange Top Numer BTU13,000TECHNICAL DETAILSFuel TypeNatural Gas / LP (See Accessory)Electrical Requirements120VCircuit Breaker (A)15 or 20 AFrequency (Hz)60 HzDIMENSION & WEIGHTProduct Dimension (W x D x H) (in)29 $15/_{16}$ " x 26" x 35 ½"Required Cutout Size (W x D x H) (in)29 $15/_{16}$ " x 26" x 35 ½"Product Net Weight200 lbs.ACCESSORIES (NOT INCLUDED)Stainless Steel Island TrimLiquid Propane Gas Conversion KitHigh Altitude Conversion Kits for LP/Natural Ga	Heavy Duty Continuous Cast Iron Cooking Grates			
Two (2) Halogen Oven Interior LightsThermostatically Controlled Oven Heating SystemCSA Certified ABS Control KnobsCSA Certified UnitBURNER PERFORMANCETotal Number of Range Top Burners4 BurnersFront Left Sealed Single Burner BTU18,000Front Right Sealed Dual Burner BTU15,000* Extra Low Simmer Function BTU650Rear Left Sealed Single Burner BTU12,000OVEN PERFORMANCEOven Capacity4.2 Cu. Ft.U-Shaped Stove Burner BTU22,000Oven Broil Burner BTU13,000TECHNICAL DETAILSFuel TypeNatural Gas / LP (See Accessory)Electrical Requirements120VCircuit Breaker (A)15 or 20 AFrequency (Hz)60 HzDIMENSION & WEIGHTProduct Dimension (W x D x H) (in)29 ${}^{15}/_{16}$ " x 26" x 35 ½"Required Cutout Size (W x D x H) (in)20 ${}^{15}/_{16}$ " x 26" x 35 ½"Product Net Weight2000 lbs.ACCESSORIES (NOT INCLUDED)Stainless Steel Island TrimLiquid Propane Gas Conversion KitHigh Altitude Conversion Kits for LP/Natural Gas	Automatic Re-Ignition Safety Feature			
Thermostatically Controlled Oven Heating System CSA Certified ABS Control Knobs CSA Certified Unit BURNER PERFORMANCE Total Number of Range Top Burners 4 Burners Front Left Sealed Single Burner BTU 18,000 Front Right Sealed Dual Burner BTU 15,000 * Extra Low Simmer Function BTU 650 Rear Left Sealed Single Burner BTU 12,000 Rear Right Sealed Single Burner BTU 12,000 OVEN PERFORMANCE Oven Capacity 4.2 Cu. Ft. U-Shaped Stove Burner BTU 22,000 Oven Broil Burner BTU 3,000 TECHNICAL DETAILS Fuel Type Natural Gas / LP (See Accessory) Electrical Requirements 120V Circuit Breaker (A) 15 or 20 A Frequency (Hz) 60 Hz DIMENSION & WEIGHT Product Dimension (W x D x H) (in) 29 $\frac{15}{16}$ " x 26" x 35 ½" Required Cutout Size (W x D x H) (in) 30 ½" x 24"-25" x 35 ½" Product Net Weight 200 Ibs. ACCESSORIES (NOT INCLUDED) Stainless Steel Island Trim Liquid Propane Gas Conversion Kit High Altitude Conversion Kits for LP/Natural Gas	Reverse Direction Commercial Convention	n Fan		
CSA Certified ABS Control KnobsCSA Certified UnitBURNER PERFORMANCETotal Number of Range Top Burners4 BurnersFront Left Sealed Single Burner BTU18,000Front Right Sealed Dual Burner BTU15,000* Extra Low Simmer Function BTU650Rear Left Sealed Single Burner BTU12,000OVEN PERFORMANCEOven Capacity4.2 Cu. Ft.U 22,000Oven Broil Burner BTU22,000Oven Capacity4.2 Cu. Ft.U 3,000TECHNICAL DETAILSFuel TypeNatural Gas / LP (See Accessory)Electrical Requirements120VCircuit Breaker (A)15 or 20 AFrequency (Hz)60 HzDIMENSION & WEIGHTProduct Dimension (W x D x H) (in)29 $\mathbf{15/16}$ " x 26" x 35 ½"Required Cutout Size (W x D x H) (in)29 $\mathbf{15/16}$ " x 26" x 35 ½"Product Net Weight2000 Ibs.ACCESSORIES (NOT INCLUDED)Stainless Steel Island TrimLiquid Propane Gas Conversion KitHigh Altitude Conversion Kits for LP/Natural Gas				
CSA Certified Unit BURNER PERFORMANCE Total Number of Range Top Burners 4 Burners Front Left Sealed Single Burner BTU 18,000 Front Right Sealed Dual Burner BTU 15,000 * Extra Low Simmer Function BTU 650 Rear Left Sealed Single Burner BTU 12,000 Rear Right Sealed Single Burner BTU 12,000 OVEN PERFORMANCE Oven Capacity 4.2 Cu. Ft. U-Shaped Stove Burner BTU 22,000 Oven Broil Burner BTU 13,000 TECHNICAL DETAILS Fuel Type Natural Gas / LP (See Accessory) Electrical Requirements 120V Circuit Breaker (A) 15 or 20 A Frequency (Hz) 60 Hz DIMENSION & WEIGHT Product Dimension (W x D x H) (in) 29 $\frac{15}{16}$ " x 26" x 35 ½" Required Cutout Size (W x D x H) (in) 30 ½" x 24"-25" x 35 ½" Product Net Weight 200 lbs. ACCESSORIES (NOT INCLUDED) Stainless Steel Island Trim Liquid Propane Gas Conversion Kit High Altitude Conversion Kits for LP/Natural Gas		System		
BURNER PERFORMANCETotal Number of Range Top Burners4 BurnersFront Left Sealed Single Burner BTU18,000Front Right Sealed Dual Burner BTU15,000* Extra Low Simmer Function BTU650Rear Left Sealed Single Burner BTU12,000OVEN PERFORMANCEOven Capacity4.2 Cu. Ft.U 22,000Oven Capacity4.2 Cu. Ft.U Stange Burner BTU22,000Oven Broil Burner BTU13,000TECHNICAL DETAILSFuel TypeNatural Gas / LP (See Accessory)Electrical Requirements120VCircuit Breaker (A)15 or 20 AFrequency (Hz)60 HzDIMENSION & WEIGHTProduct Dimension (W x D x H) (in)29 $15/_{16}$ " x 26" x 35 ½"Required Cutout Size (W x D x H) (in)29 $15/_{16}$ " x 26" x 35 ½"Product Net Weight2000 lbs.ACCESSORIES (NOT INCLUDED)Stainless Steel Island TrimLiquid Propane Gas Conversion KitHigh Altitude Conversion Kits for LP/Natural Gas				
Total Number of Range Top Burners4 BurnersFront Left Sealed Single Burner BTU18,000Front Right Sealed Dual Burner BTU15,000* Extra Low Simmer Function BTU650Rear Left Sealed Single Burner BTU12,000Rear Right Sealed Single Burner BTU12,000OVEN PERFORMANCEOven Capacity4.2 Cu. Ft.U-Shaped Stove Burner BTU22,000Oven Broil Burner BTU13,000TECHNICAL DETAILSFuel TypeNatural Gas / LP (See Accessory)Electrical Requirements120VCircuit Breaker (A)15 or 20 AFrequency (Hz)60 HzDIMENSION & WEIGHTProduct Dimension (W x D x H) (in)29 ${}^{15}/_{16}$ " x 26" x 35 ½"Required Cutout Size (W x D x H) (in)30 ${}^{*}_{8}$ " x 24"-25" x 35 ${}^{*}_{9}$ Product Net Weight200 lbs.ACCESSORIES (NOT INCLUDED)Stainless Steel Island TrimLiquid Propane Gas Conversion KitHigh Altitude Conversion Kits for LP/Natural Gas				
Front Left Sealed Single Burner BTU18,000Front Right Sealed Dual Burner BTU15,000* Extra Low Simmer Function BTU650Rear Left Sealed Single Burner BTU12,000Rear Right Sealed Single Burner BTU12,000OVEN PERFORMANCEOven Capacity4.2 Cu. Ft.U-Shaped Stove Burner BTU22,000Oven Broil Burner BTU13,000TECHNICAL DETAILSFuel TypeNatural Gas / LP (See Accessory)Electrical Requirements120VCircuit Breaker (A)15 or 20 AFrequency (Hz)60 HzDIMENSION & WEIGHTProduct Dimension (W x D x H) (in)29 ${}^{15}/_{16}$ " x 26" x 35 ½"Required Cutout Size (W x D x H) (in)30 ½" x 24"-25" x 35 ½"Product Net Weight200 lbs.ACCESSORIES (NOT INCLUDED)Stainless Steel Island TrimLiquid Propane Gas Conversion KitHigh Altitude Conversion Kits for LP/Natural Gas				
Front Right Sealed Dual Burner BTU15,000* Extra Low Simmer Function BTU650Rear Left Sealed Single Burner BTU12,000Rear Right Sealed Single Burner BTU12,000OVEN PERFORMANCEOven Capacity4.2 Cu. Ft.U-Shaped Stove Burner BTU22,000Oven Broil Burner BTU13,000TECHNICAL DETAILSFuel TypeNatural Gas / LP (See Accessory)Electrical Requirements120VCircuit Breaker (A)15 or 20 AFrequency (Hz)60 HzDIMENSION & WEIGHTProduct Dimension (W x D x H) (in)29 15/16 " x 26" x 35 ½"Product Net Weight200 lbs.ACCESSORIES (NOT INCLUDED)Stainless Steel Island TrimLiquid Propane Gas Conversion KitGasHigh Altitude Conversion Kits for LP/Natural Gas				
* Extra Low Simmer Function BTU 650 Rear Left Sealed Single Burner BTU 12,000 Rear Right Sealed Single Burner BTU 12,000 OVEN PERFORMANCE Oven Capacity 4.2 Cu. Ft. U-Shaped Stove Burner BTU 22,000 Oven Broil Burner BTU 13,000 TECHNICAL DETAILS Fuel Type Natural Gas / LP (See Accessory) Electrical Requirements 120V Circuit Breaker (A) 15 or 20 A Frequency (Hz) 60 Hz DIMENSION & WEIGHT Product Dimension (W x D x H) (in) 29 $\frac{15}{16}$ " x 26" x 35 ½" Required Cutout Size (W x D x H) (in) 30 $\frac{12}{16}$ x 24"-25" x 35 ½" Product Net Weight 200 lbs. ACCESSORIES (NOT INCLUDED) Stainless Steel Island Trim Liquid Propane Gas Conversion Kit High Altitude Conversion Kits for LP/Natural Gas	Front Left Sealed Single Burner BTU 18,000			
Rear Left Sealed Single Burner BTU12,000Rear Right Sealed Single Burner BTU12,000OVEN PERFORMANCE12,000Oven Capacity4.2 Cu. Ft.U-Shaped Stove Burner BTU22,000Oven Broil Burner BTU13,000TECHNICAL DETAILSFuel TypeNatural Gas / LP (See Accessory)Electrical Requirements120VCircuit Breaker (A)15 or 20 AFrequency (Hz)60 HzDIMENSION & WEIGHTProduct Dimension (W x D x H) (in)29 $\frac{15}{16}$ " x 26" x 35 ½"Required Cutout Size (W x D x H) (in)30 ½" x 24"-25" x 35 ½"Product Net Weight200 lbs.ACCESSORIES (NOT INCLUDED)Stainless Steel Island TrimLiquid Propane Gas Conversion KitHigh Altitude Conversion Kits for LP/Natural Gas	-			
Rear Right Sealed Single Burner BTU12,000OVEN PERFORMANCEOven Capacity4.2 Cu. Ft.U-Shaped Stove Burner BTU22,000Oven Broil Burner BTU13,000TECHNICAL DETAILSFuel TypeNatural Gas / LP (See Accessory)Electrical Requirements120VCircuit Breaker (A)15 or 20 AFrequency (Hz)60 HzDIMENSION & WEIGHTProduct Dimension (W x D x H) (in)29 15/16 " x 26" x 35 ½"Required Cutout Size (W x D x H) (in)30 1/8" x 24"-25" x 35 ½"Product Net Weight200 lbs.ACCESSORIES (NOT INCLUDED)Stainless Steel Island TrimLiquid Propane Gas Conversion KitHigh Altitude Conversion Kits for LP/Natural Gas				
OVEN PERFORMANCEOven Capacity 4.2 Cu. Ft. U-Shaped Stove Burner BTU $22,000$ Oven Broil Burner BTU $13,000$ TECHNICAL DETAILSFuel TypeNatural Gas / LP (See Accessory)Electrical Requirements $120V$ Circuit Breaker (A) $15 \text{ or } 20 \text{ A}$ Frequency (Hz) 60 Hz DIMENSION & WEIGHTProduct Dimension (W x D x H) (in) $29 \frac{15}{16}$ " x 26 " x $35 \frac{1}{2}$ "Required Cutout Size (W x D x H) (in) $30 \frac{16}{2}$ " $x 24$ "- 25 " x $35 \frac{1}{2}$ "Product Net Weight 200 lbs. ACCESSORIES (NOT INCLUDED)Stainless Steel Island TrimLiquid Propane Gas Conversion KitHigh Altitude Conversion Kits for LP/Natural Gas	•			
Oven Capacity4.2 Cu. Ft.U-Shaped Stove Burner BTU22,000Oven Broil Burner BTU13,000TECHNICAL DETAILSFuel TypeNatural Gas / LP (See Accessory)Electrical Requirements120VCircuit Breaker (A)15 or 20 AFrequency (Hz)60 HzDIMENSION & WEIGHTProduct Dimension (W x D x H) (in)29 15/16 " x 26" x 35 ½"Required Cutout Size (W x D x H) (in)30 1/2 " x 24"-25" x 35 ½"Product Net Weight200 lbs.ACCESSORIES (NOT INCLUDED)Stainless Steel Island TrimLiquid Propane Gas Conversion KitHigh Altitude Conversion Kits for LP/Natural Gas		12,000		
U-Shaped Stove Burner BTU22,000Oven Broil Burner BTU13,000TECHNICAL DETAILSFuel TypeNatural Gas / LP (See Accessory)Electrical Requirements120VCircuit Breaker (A)15 or 20 AFrequency (Hz)60 HzDIMENSION & WEIGHTProduct Dimension (W x D x H) (in)29 15/16 " x 26" x 35 ½"Required Cutout Size (W x D x H) (in)30 1/2 " x 24"-25" x 35 1/2"Product Net Weight200 lbs.ACCESSORIES (NOT INCLUDED)Stainless Steel Island TrimLiquid Propane Gas Conversion KitHigh Altitude Conversion Kits for LP/Natural Gas				
Oven Broil Burner BTU13,000TECHNICAL DETAILSFuel TypeNatural Gas / LP (See Accessory)Electrical Requirements120VCircuit Breaker (A)15 or 20 AFrequency (Hz)60 HzDIMENSION & WEIGHTProduct Dimension (W x D x H) (in)29 15/16 " x 26" x 35 ½"Required Cutout Size (W x D x H) (in)30 1/2" x 24"-25" x 35 ½"Product Net Weight200 lbs.ACCESSORIES (NOT INCLUDED)Stainless Steel Island TrimLiquid Propane Gas Conversion KitHigh Altitude Conversion Kits for LP/Natural Gas				
TECHNICAL DETAILSFuel TypeNatural Gas / LP (See Accessory)Electrical Requirements120VCircuit Breaker (A)15 or 20 AFrequency (Hz)60 HzDIMENSION & WEIGHTProduct Dimension (W x D x H) (in)29 15/16 " x 26" x 35 ½"Required Cutout Size (W x D x H) (in)30 ½" x 24"-25" x 35 ½"Product Net Weight200 lbs.ACCESSORIES (NOT INCLUDED)Stainless Steel Island TrimLiquid Propane Gas Conversion KitHigh Altitude Conversion Kits for LP/Natural Gas				
Fuel TypeNatural Gas / LP (See Accessory)Electrical Requirements120VCircuit Breaker (A)15 or 20 AFrequency (Hz)60 HzDIMENSION & WEIGHTProduct Dimension (W x D x H) (in)29 15/16 " x 26" x 35 ½"Required Cutout Size (W x D x H) (in)30 1/2 " x 24"-25" x 35 ½"Product Net Weight200 lbs.ACCESSORIES (NOT INCLUDED)Stainless Steel Island TrimLiquid Propane Gas Conversion KitHigh Altitude Conversion Kits for LP/Natural Gas		13,000		
Electrical Requirements120VCircuit Breaker (A)15 or 20 AFrequency (Hz)60 HzDIMENSION & WEIGHTProduct Dimension (W x D x H) (in)29 15/16 " x 26" x 35 ½"Required Cutout Size (W x D x H) (in)30 1/2 " x 24"-25" x 35 ½"Product Net Weight200 lbs.ACCESSORIES (NOT INCLUDED)Stainless Steel Island TrimLiquid Propane Gas Conversion KitHigh Altitude Conversion Kits for LP/Natural Gas				
Circuit Breaker (A)15 or 20 AFrequency (Hz)60 HzDIMENSION & WEIGHTProduct Dimension (W x D x H) (in)29 15/16 " x 26" x 35 ½"Required Cutout Size (W x D x H) (in)30 1/2 " x 24"-25" x 35 ½"Product Net Weight200 lbs.ACCESSORIES (NOT INCLUDED)Stainless Steel Island TrimLiquid Propane Gas Conversion KitHigh Altitude Conversion Kits for LP/Natural Gas				
Frequency (Hz)60 HzDIMENSION & WEIGHTProduct Dimension (W x D x H) (in)29 15/16 " x 26" x 35 ½"Required Cutout Size (W x D x H) (in)30 ½" x 24"-25" x 35 ½"Product Net Weight200 lbs.ACCESSORIES (NOT INCLUDED)Stainless Steel Island TrimLiquid Propane Gas Conversion KitHigh Altitude Conversion Kits for LP/Natural Gas				
DIMENSION & WEIGHTProduct Dimension (W x D x H) (in)29 15/16 " x 26" x 35 ½"Required Cutout Size (W x D x H) (in)30 ½" x 24"-25" x 35 ½"Product Net Weight200 lbs.ACCESSORIES (NOT INCLUDED)Stainless Steel Island TrimLiquid Propane Gas Conversion KitHigh Altitude Conversion Kits for LP/Natural Gas				
Product Dimension (W x D x H) (in)29 15/16 " x 26" x 35 ½"Required Cutout Size (W x D x H) (in)30 ½" x 24"-25" x 35 ½"Product Net Weight200 lbs.ACCESSORIES (NOT INCLUDED)Stainless Steel Island TrimLiquid Propane Gas Conversion KitHigh Altitude Conversion Kits for LP/Natural Gas				
Required Cutout Size (W x D x H) (in)30 ½" x 24"-25" x 35 ½"Product Net Weight200 lbs.ACCESSORIES (NOT INCLUDED)Stainless Steel Island TrimLiquid Propane Gas Conversion KitHigh Altitude Conversion Kits for LP/Natural Gas				
Product Net Weight 200 lbs. ACCESSORIES (NOT INCLUDED) Stainless Steel Island Trim Liquid Propane Gas Conversion Kit High Altitude Conversion Kits for LP/Natural Gas		10		
ACCESSORIES (NOT INCLUDED) Stainless Steel Island Trim Liquid Propane Gas Conversion Kit High Altitude Conversion Kits for LP/Natural Gas				
Stainless Steel Island Trim Liquid Propane Gas Conversion Kit High Altitude Conversion Kits for LP/Natural Gas	5			
Liquid Propane Gas Conversion Kit High Altitude Conversion Kits for LP/Natural Gas				
High Altitude Conversion Kits for LP/Natural Gas				
WARRANTY 2 Year Warranty On Parts and Labor				



HRG3026U 30-Inch Professional Stainless Steel Gas Range





ATLIDE F

FEATURES				
Black Porcelain Drip Pan On Cook Top				
Blue Porcelain Oven Interior				
Heavy Duty Continuous Cast Iron Cooking	Grates			
Automatic Re-Ignition Safety Feature				
Reverse Direction Commercial Convention	i Fan			
Two (2) Halogen Oven Interior Lights				
Thermostatically Controlled Oven Heating	System			
CSA Certified ABS Control Knobs				
CSA Certified Unit				
BURNER PERFORMANCE				
Total Number of Range Top Burners	4 Burners			
Front Left Sealed Single Burner BTU	18,000			
Front Right Sealed Single Burner BTU	18,000			
Rear Left Sealed Dual Burner BTU	15,000			
* Extra Low Simmer Function BTU	650			
Rear Right Sealed Dual Burner BTU	15,000			
* Extra Low Simmer Function BTU	650			
OVEN PERFORMANCE				
Oven Capacity	4.2 cu. Ft.			
U-Shaped Stove Burner BTU	22,000			
Infrared Broil Burner BTU 16,500				
TECHNICAL DETAILS				
Fuel Type	Natural Gas / LP (See Accessory)			
Electrical Requirements	120V			
Circuit Breaker (A)	15 or 20 A			
Frequency (Hz)	60 Hz			
DIMENSION & WEIGHT				
Product Dimension (W x D x H) (in)	29			
Required Cutout Size (W x D x H) (in) 30 ¹ / ₈ x 24"-25" x 35 ¹ / ₂ "-36 ¹ / ₂ "				
Product Net Weight 241 lbs.				
Adjustable Range Legs 1"				
ACCESSORIES (NOT INCLUDED)				
Stainless Steel Island Trim				
Liquid propane Gas Conversion Kit				
High Altitude Conversion Kits for LP/Natural Gas				
WARRANTY				
2 Veen Wennenty On Dente and Leben				



HRG3617U 36-Inch Professional Stainless Steel Gas Range with Griddle





1 4

FEATURES

FEATURES				
Black Porcelain Drip Pan On Cook Top				
Blue Porcelain Oven Interior				
Thermostatically Controlled Griddle with Dishwasher Safe Drip Pan				
Heavy Duty Continuous Cast Iron Cooking	g Grates			
Automatic Re-Ignition Safety Feature				
Reverse Direction Commercial Conventio	on Fan			
Two (2) Halogen Oven Interior Lights				
Thermostatically Controlled Oven Heating	g System			
CSA Certified ABS Control Knobs				
CSA Certified Unit				
GRIDDLE PERFORMANCE				
Infrared Thermostatically Controlled	15,000			
Stainless Steel Griddle BTU				
BURNER PERFORMANCE				
Total Number of Range Top Burners	4 Burners			
Front Left Sealed Single Burner BTU	18,000			
Front Right Sealed Single Burner BTU 18,000				
Rear Left Sealed Dual Burner BTU 15,000				
* Extra Low Simmer Function BTU	650			
Rear Right Sealed Dual Burner BTU	15,000			
* Extra Low Simmer Function BTU	650			
OVEN PERFORMANCE				
Oven Capacity	5.2 cu. Ft.			
U-Shaped Stove Burner BTU	22,000			
Infrared Broil Burner BTU 16,500				
TECHNICAL DETAILS				
Fuel Type	Natural Gas / LP (See Accessory)			
Electrical Requirements	120V			
Circuit Breaker (A) 15 or 20 A				
Frequency (Hz) 60 Hz				
DIMENSION & WEIGHT				
Product Dimension (W x D x H) (in)	35 ¹⁵ / ₁₆ " x 26" x 35 ½"			
Required Cutout Size (W x D x H) (in) 36 1/2" x 24"-25" x 35 1/2"-36 1/2"				
Product Net Weight 290 lbs.				
Adjustable Range Legs 1"				
ACCESSORIES (NOT INCLUDED)				
Stainless Steel Island Trim				
Liquid Propane Gas Conversion Kit				
High Altitude Conversion Kits for LP/Natural Gas				

High Altitude Conversion Kits for LP/Natural Gas

WARRANTY

HRG3618U 36-Inch Professional Stainless Steel Gas Range





FEATURES

FEATURES			
Black Porcelain Drip Pan On Cook Top			
Blue Porcelain Oven Interior			
Heavy Duty Continuous Cast Iron Cooking Grates			
Automatic Re-Ignition Safety Feature			
Reverse Direction Commercial Convention	Fan		
Two (2) Halogen Oven Interior Lights			
Thermostatically Controlled Oven Heating System			
CSA Certified ABS Burner Control Knobs			
CSA Certified Unit			
BURNER PERFORMANCE			
Total Number of Range Top Burners	6 Burners		
Front Left Sealed Dual Burner BTU	15,000		
* Extra Low Simmer Function BTU	650		
Front Center Sealed Single Burner BTU	18,000		
Front Right Sealed Dual Burner BTU	15,000		
* Extra Low Simmer Function BTU 650			
Rear Left Sealed Single Burner BTU	12,000		
Rear Center Sealed Single Burner BTU	12,000		
Rear Right Sealed Single Burner BTU	12,000		
OVEN PERFORMANCE			
Oven Capacity	5.2 cu. Ft.		
U-Shaped Stove Burner BTU	22,000		
Infrared Broil Burner BTU 16,500			
TECHNICAL DETAILS			
Fuel Type	Natural Gas / LP (See Accessory)		
Electrical Requirements	120V		
Circuit Breaker (A)	15 or 20 A		
Frequency (Hz) 60 Hz			
DIMENSION & WEIGHT			
Product Dimension (W x D x H) (in)	35 ¹⁵ / ₁₆ " x 26" x 35 ½"		
Required Cutout Size (W x D x H) (in) 36 ¹ / ₈ " x 24"-25" x 35 ¹ / ₂ "-36 ¹ / ₂ "			
Product Net Weight 281 lbs.			
Adjustable Range Legs 1"			
ACCESSORIES (NOT INCLUDED)			
Stainless Steel Island Trim			
Liquid Propane Gas Conversion Kit			
High Altitude Conversion Kits for LP/Natur	al Gas		

Hign Altitud WARRANTY

HRG4808U

48-Inch Professional Stainless Steel Gas Range with Griddle









FEATURES

FEATURES			
Stainless Steel Range Top Drip Pan			
Blue Porcelain Oven Interior			
Thermostatically Controlled Griddle with Dishwasher Safe Drip Pan			
Heavy Duty Continuous Cast Iron Cooking	Grates		
Automatic Re-Ignition Safety Feature			
Reverse Direction Commercial Convention	Fan (30-inch Oven)		
Three (3) Halogen Oven Interior Lights	, , , , , , , , , , , , , , , , , , ,		
Thermostatically Controlled Oven Heating	System		
CSA Certified ABS Burner Control Knobs			
CSA Certified Unit			
GRIDDLE PERFORMANCE			
Infrared Thermostatically Controlled	15,000		
Stainless Steel Griddle BTU	19,000		
BURNER PERFORMANCE			
Total Number of Range Top Burners	6 Burners		
Front Left Sealed Single Burner BTU			
-	18,000		
Front Center Sealed Single Burner BTU	18,000		
Front Right Sealed Single Burner BTU	18,000		
Rear Left Sealed Dual Burner BTU	15,000		
* Extra Low Simmer Function BTU	650		
Rear Center Sealed Dual Burner BTU	15,000		
* Extra Low Simmer Function BTU	650		
Rear Right Sealed Dual Burner BTU	15,000		
* Extra Low Simmer Function BTU	650		
30" OVEN PERFORMANCE			
Oven Capacity	4.2 cu. Ft.		
U-Shaped Stove Burner BTU	22,000		
Infrared Broil Burner BTU	16,500		
18" OVEN PERFORMANCE			
Oven Capacity	2.5 cu. Ft.		
Oven Tube Burner BTU	14,000		
TECHNICAL DETAILS			
Fuel Type	Natural Gas / LP (See Accessory)		
Electrical Requirements	120V		
Circuit Breaker (A)	15 or 20 A		
Frequency (Hz) 60 Hz			
DIMENSION & WEIGHT			
Product Dimension (W x D x H) (in)	47 ‰" x 26" x 35 ½"		
Required Cutout Size (W x D x H) (in)	48 ⅛" x 24"-25″ x 35 ½"-36 ½"		
Product Net Weight	408 lbs.		
Adjustable Range Legs	1"		
ACCESSORIES (NOT INCLUDED)			
Stainless Steel Island Trim			
Liquid Propane Gas Conversion Kit			
High Altitude Conversion Kits for LP/Natural Gas			
WARRANTY			
2 Year Warranty On Parts and Labor			

DUAL FUEL RANGES

HRD3088U 30-Inch Professional Stainless Steel Dual Fuel Range





FEATURES			
Black Porcelain Drip Pan On Cook Top			
Black Porcelain Oven Interior			
Heavy Duty Continuous Cast Iron Cooking	Grates		
Automatic Re-Ignition Safety Feature			
Reverse Direction Commercial Convention	Fan		
Two (2) Halogen Oven Interior Lights			
Thermostatically Controlled Oven Heating	System		
CSA Certified Metal Burner Control Knobs			
CSA Certified Unit			
BURNER PERFORMANCE			
Total Number of Range Top Burners	4 Burners		
Front Left Sealed Single Burner BTU	18,000		
Front Right Sealed Dual Burner BTU	15,000		
* Extra Low Simmer Function BTU	650		
Rear Left Sealed Single Burner BTU	12,000		
Rear Right Sealed Single Burner BTU 12,000			
OVEN PERFORMANCE			
Oven Capacity	4.2 cu. Ft.		
Bake Power	850 W(Top)		
	3,000 W (Bottom)		
Broil Power	3,500 W		
TECHNICAL DETAILS			
Fuel Type	Natural Gas / LP (See Accessory)		
Electrical Requirements	240 V		
	(14-50r Power Outlet Required)		
Circuit Breaker (A) 30 A			
Frequency (Hz)	60 Hz		
DIMENSION & WEIGHT			
Product Dimension (W x D x H) (in)	29 ¹⁵ / ₁₆ " x 26" x 35 ½"		
Required Cutout Size (W x D x H) (in)	30 ‰ " x 24"-25" x 35 ½"-36 ½"		
Product Net Weight	252 lbs.		
Adjustable Range Legs 1"			
ACCESSORIES (NOT INCLUDED)			
Stainless Steel Island Trim			
Liquid Propane Gas Conversion Kit			
High Altitude Conversion Kits for LP/Natura	al Gas		
WARRANTY			



DUAL FUEL RANGES

HRD3606U **36-Inch Professional Stainless Steel Dual Fuel Range**







	_		_			
1	Ε.	Λ-) L	c
	Ξ,	A_		Л	۱L	

FEATURES			
Black Porcelain Drip Pan On Cook Top			
Black Porcelain Oven Interior			
Heavy Duty Continuous Cast Iron Cooking Grates			
Automatic Re-Ignition Safety Feature			
Reverse Direction Commercial Convention	Fan		
Two (2) Halogen Oven Interior Lights			
Thermostatically Controlled Oven Heating	System		
CSA Certified Metal Burner Control Knobs			
CSA Certified Unit			
BURNER PERFORMANCE			
Total Number of Range Top Burners	6 Burners		
Front Left Sealed Single Burner BTU	18,000		
Front Center Sealed Single Burner BTU	18,000		
Front Right Sealed Single Burner BTU	18,000		
Rear Left Sealed Dual Burner BTU	15,000		
* Extra Low Simmer Function BTU	650		
Rear Center Sealed Single Burner BTU	12,000		
Rear Right Sealed Dual Burner BTU	15,000		
* Extra Low Simmer Function BTU	650		
OVEN PERFORMANCE			
Oven Capacity	5.2 cu. Ft.		
Bake Power	850 W(Top)		
	3,000 W (Bottom)		
Broil Power	3,500 W		
Broil Power TECHNICAL DETAILS	3,500 W		
	3,500 W Natural Gas / LP (See Accessory)		
TECHNICAL DETAILS			
TECHNICAL DETAILS Fuel Type	Natural Gas / LP (See Accessory)		
TECHNICAL DETAILS Fuel Type	Natural Gas / LP (See Accessory) 240 V		
TECHNICAL DETAILS Fuel Type Electrical Requirements	Natural Gas / LP (See Accessory) 240 V (14-50r Power Outlet Required)		
TECHNICAL DETAILS Fuel Type Electrical Requirements Circuit Breaker (A)	Natural Gas / LP (See Accessory) 240 V (14-50r Power Outlet Required) 30 A		
TECHNICAL DETAILS Fuel Type Electrical Requirements Circuit Breaker (A) Frequency (Hz)	Natural Gas / LP (See Accessory) 240 V (14-50r Power Outlet Required) 30 A		
TECHNICAL DETAILS Fuel Type Electrical Requirements Circuit Breaker (A) Frequency (Hz) DIMENSION & WEIGHT	Natural Gas / LP (See Accessory) 240 V (14-50r Power Outlet Required) 30 A 60 Hz		
TECHNICAL DETAILS Fuel Type Electrical Requirements Circuit Breaker (A) Frequency (Hz) DIMENSION & WEIGHT Product Dimension (W x D x H) (in)	Natural Gas / LP (See Accessory) 240 V (14-50r Power Outlet Required) 30 A 60 Hz 35 ¹⁵ / ₁₆ " x 26" x 35 ½"		
TECHNICAL DETAILS Fuel Type Electrical Requirements Circuit Breaker (A) Frequency (Hz) DIMENSION & WEIGHT Product Dimension (W x D x H) (in) Required Cutout Size (W x D x H) (in)	Natural Gas / LP (See Accessory) 240 V (14-50r Power Outlet Required) 30 A 60 Hz 35 ¹⁵ / ₁₆ " x 26" x 35 ½" 36 ‰" x 24"-25" x 35 ½"-36 ½"		
TECHNICAL DETAILS Fuel Type Electrical Requirements Circuit Breaker (A) Frequency (Hz) DIMENSION & WEIGHT Product Dimension (W x D x H) (in) Required Cutout Size (W x D x H) (in) Product Net Weight	Natural Gas / LP (See Accessory) 240 V (14-50r Power Outlet Required) 30 A 60 Hz 35 ¹⁵ / ₁₆ " x 26" x 35 ½" 36 1/2" x 24"-25" x 35 ½"-36 ½" 284 lbs.		
TECHNICAL DETAILS Fuel Type Electrical Requirements Circuit Breaker (A) Frequency (Hz) DIMENSION & WEIGHT Product Dimension (W x D x H) (in) Required Cutout Size (W x D x H) (in) Product Net Weight Adjustable Range Legs	Natural Gas / LP (See Accessory) 240 V (14-50r Power Outlet Required) 30 A 60 Hz 35 ¹⁵ / ₁₆ " x 26" x 35 ½" 36 1/2" x 24"-25" x 35 ½"-36 ½" 284 lbs.		
TECHNICAL DETAILS Fuel Type Electrical Requirements Circuit Breaker (A) Frequency (Hz) DIMENSION & WEIGHT Product Dimension (W x D x H) (in) Required Cutout Size (W x D x H) (in) Product Net Weight Adjustable Range Legs ACCESSORIES (NOT INCLUDED)	Natural Gas / LP (See Accessory) 240 V (14-50r Power Outlet Required) 30 A 60 Hz 35 ¹⁵ / ₁₆ " x 26" x 35 ½" 36 1/2" x 24"-25" x 35 ½"-36 ½" 284 lbs.		
TECHNICAL DETAILS Fuel Type Electrical Requirements Circuit Breaker (A) Frequency (Hz) DIMENSION & WEIGHT Product Dimension (W x D x H) (in) Required Cutout Size (W x D x H) (in) Product Net Weight Adjustable Range Legs ACCESSORIES (NOT INCLUDED) Stainless Steel Island Trim Liquid Propane Gas Conversion Kit	Natural Gas / LP (See Accessory) 240 V (14-50r Power Outlet Required) 30 A 60 Hz 35 ¹⁵ / ₁₆ " x 26" x 35 ½" 36 1/2" x 24"-25" x 35 ½"-36 ½" 284 lbs. 1"		
TECHNICAL DETAILS Fuel Type Electrical Requirements Circuit Breaker (A) Frequency (Hz) DIMENSION & WEIGHT Product Dimension (W x D x H) (in) Required Cutout Size (W x D x H) (in) Product Net Weight Adjustable Range Legs ACCESSORIES (NOT INCLUDED) Stainless Steel Island Trim	Natural Gas / LP (See Accessory) 240 V (14-50r Power Outlet Required) 30 A 60 Hz 35 ¹⁵ / ₁₆ " x 26" x 35 ½" 36 1/2" x 24"-25" x 35 ½"-36 ½" 284 lbs. 1"		

DUAL FUEL RANGES

HRD4803U

48-Inch Professional Stainless Steel Dual Fuel Range with Griddle









FEATURES

FEATURES				
Stainless Steel Drip Pan On Cook Top				
Black Porcelain Oven Interior				
Thermostatically Controlled Griddle with Dishwasher Safe Drip Pan				
Heavy Duty Continuous Cast Iron Cooking	Grates			
Automatic Re-Ignition Safety Feature				
Reverse Direction Commercial Convention	Fan (30-inch Oven)			
Three (3) Halogen Oven Interior Lights				
Thermostatically Controlled Oven Heating	System			
CSA Certified Metal Burner Control Knobs	-,			
CSA Certified Unit				
GRIDDLE PERFORMANCE				
Stainless Steel Griddle BTU	15,000			
BURNER PERFORMANCE				
Total Number of Range Top Burners	6 Burners			
Front Left Sealed Single Burner BTU	18,000			
Front Center Sealed Dual Burner BTU	15,000			
* Extra Low Simmer Function BTU	650			
Front Right Sealed Single Burner BTU	18,000			
	,			
Rear Left Sealed Single Burner BTU	12,000			
Rear Center Sealed Single Burner BTU	12,000			
Rear Right Sealed Dual Burner BTU	15,000			
* Extra Low Simmer Function BTU	650			
30" OVEN PERFORMANCE				
Oven Capacity	4.2 cu. Ft.			
Bake Power	850 W(Top)			
	3,000 W (Bottom)			
Broil Power	3,500 W			
18" OVEN PERFORMANCE				
Oven Capacity	2.5 cu. Ft.			
Bake Power	2,500 W (Bottom)			
TECHNICAL DETAILS				
Fuel Type	Natural Gas / LP (See Accessory)			
Electrical Requirements	240 V			
	(14-50r Power Outlet Required)			
Circuit Breaker (A)	40 A			
Frequency (Hz)	60 Hz			
DIMENSION & WEIGHT				
Product Dimension (W x D x H) (in)	47 ⅛" x 26" x 35 ½"			
Required Cutout Size (W x D x H) (in)	48 1⁄8" x 24"-25" x 35 1⁄2"-36 1⁄2"			
Product Net Weight	416 lbs.			
Adjustable Range Legs 1"				
ACCESSORIES (NOT INCLUDED)				
Stainless Steel Island Trim				
Liquid Propane Gas Conversion Kit				
High Altitude Conversion Kits for LP/Natural Gas				
WARRANTY				
2 Year Warranty On Parts and Labor				
-				

RANGES TOPS

Natural Gas / LP (See Accessary)

4 Burners

18,000 BTU

12,000 BTU

15 or 20 A

29 ½ x 25 ¾" x 7 ¾" 30 ½" x 24" x 7 ¾"-7 ‰"

120V

60 Hz

70 lbs. ½"

HRT3003U 30-Inch Pro Style Stainless Steel Gas Range Top

FEATURES

Black Porcelain Drip Pan On Cook Top

Automatic Re-Ignition Safety Feature CSA Certified ABS Controller Knobs

Total Number of Range Top Burners

Product Dimension $(W \times D \times H)$ (in)

Required Cutout Size $(W \times D \times H)$ (in)

High Altitude Conversion Kits for LP/Natural Gas

Front Left & Right Sealed Single Burners

Rear Left & Right Sealed Single Burners

BURNER PERFORMANCE

TECHNICAL DETAILS

Circuit Breaker (A)

Frequency (Hz)

Electrical Requirements

DIMENSION & WEIGHT

Product Net Weight

Adjustable Range Legs

ACCESSORIES (NOT INCLUDED) Liquid propane Gas Conversion Kit

Fuel Type

Heavy Duty Continuous Cast Iron Cooking Grates





2 Year Warranty On Parts and Labor 36-Inch Pro Style Stainless Steel Gas Range Top





FEATURES

WARRANTY

FEATURES				
Black Porcelain Drip Pan On Cook Top				
Heavy Duty Continuous Cast Iron Cooking Grates				
Automatic Re-Ignition Safety Feature				
CSA Certified ABS Controller Knobs				
BURNER PERFORMANCE				
Total Number of Range Top Burners	6 Burners			
Front Left & Right Sealed Dual Burners 15,000 BTU				
* Extra Low Simmer Function 650 BTU				
Front Center Sealed Single Burner 18,000 BTU				
Rear Sealed Single Burners (All Three)	12,000 BTU			
TECHNICAL DETAILS				
Fuel Type	Natural Gas / LP (See Accessory)			
Electrical Requirements 120V				
Circuit Breaker (A)	15 or 20 A			
Frequency (Hz) 60 Hz				
DIMENSION & WEIGHT				
Product Dimension (W x D x H) (in)	36″ x 25 ¾″ x 7 ¾″			
Required Cutout Size (W x D x H) (in)	36 ¼″ x 24″ x 7 ℁″-7 %″			
Product Net Weight 85 lbs.				
Adjustable Range Legs ½"				
ACCESSORIES (NOT INCLUDED)				
Liquid propane Gas Conversion Kit				
High Altitude Conversion Kits for LP/Natural Gas				
WARRANTY				

04 SERIES RANGE HOOD

RANGE HOODS

Pro Style Stainless Steel Wall Chimney Range Hood



FEATURES			
Controls	4 Speed Fan LCD Touch Control Buttons		
Installation Type	Ducted (Top)		
Illumination	30" / 36" Two (2) 1.5W Long Life LED Lamps		
Blower	30" / 36" 700 CFM One (1) 6 %" Round Duct		
Filter Type	Baffle Filters / Stainless Steel / Dishwasher Safe		
Special Function	1-15 Minutes Programmed Auto Shut-Off		
Remote Control	One (1) Remote Control Included		
SPECIFICATION			
Size	30", 36"		
Models	HRH3004U 29 ½" x 21 ½" x 2 5/ ₁₆ "		
(W x D x H) (in)	HRH3604U 35 ½" x 21 %" x 2 ⁵ / ₁₆ "		
Type / Finish	Wall Chimney Range Hood / Stainless Steel		
Duct Covers	Two (2) Adjustable Cover		
(W x D x H) (in)	13 ¼" x 13" x 19 ¹¹ / ₁₆ "		
Electrical	15 Amps at 120 Volts		
Certification	CSA Certified		
Warranty	2 Year Limited Warranty		

05 SERIES RANGE HOOD

Pro Style Stainless Steel Under Cabinet Range Hood



	•			
FEATURES				
Controls	3 Speed Fan Touch Control Buttons			
Installation Type	Ducted (Top)			
Illumination	30" / 36"	30" / 36" Two (2) 1.5W Long Life LED Lamps		
	48"	Three (3) 1.5W Long Life LED Lamps		
Blower	30"/36"	900 CFM One (1) 7 ⅛" Round Duct		
	48"	1,200 CFM	Two (2) 7 ⅔" Round Duct	
Filter Type	Baffle Filters	/ Stainless Stee	el / Dishwasher Safe	
Special Function	15 Minutes Pre-Programmed Auto Shut-Off			
SPECIFICATION				
Size	30", 36", 48"			
Models	HRH3005U	29 ¾" x 23 ¾	ś" x 18"	
(W x D x H) (in)	HRH3605U	35 ¾" x 23 ¾	ś" x 18"	
	HRH4805U	47 ¾" x 23 ¾	́в" x 18"	
Type / Finish	Under Cabinet Range Hood / Stainless Steel			
Electrical	15 Amps at 120 Volts			
Certification	CSA Certified			
Warranty	2 Year Limite	d Warranty		

06 SERIES RANGE HOOD

RANGE HOODS

Pro Style Stainless Steel Under Cabinet Range Hood with Anti-Fingerprint Finish



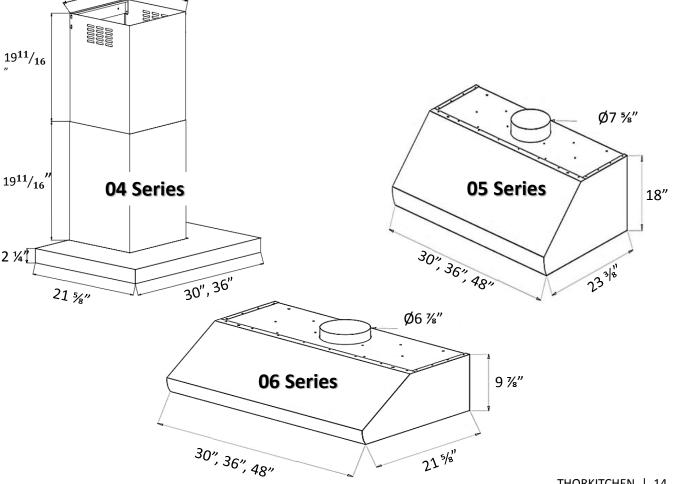


13 ½"

13"

FEATURES			
Controls	3 Speed Fan Touch Control Buttons		
Installation Type	Ducted (Top)		
Illumination	30" / 36"	Two (2) 2	1.5W Long Life LED Lamps
	48"	3" Three (3) 1.5W Long Life LED Lamps	
Blower	30" / 36"	900 CFM	One (1) 6 %" Round Duct
	48"	900 CFM	Two (2) 6 ‰" Round Duct
Filter Type	Baffle Filters / Stainless Steel / Dishwasher Safe		
Special Function	15 Minutes Pre-Programmed Auto Shut-Off		

SPECIFICATION			
Size	30", 36", 48"		
Models	HRH3006U 29 ¾"(W) x 21 ⅛"(D) x 9 ⅛"(H)		
	HRH3606U 35 ¾"(W) x 21 ‰"(D) x 9 ‰"(H)		
	HRH4806U 47 ¾"(W) x 21 ⅛"(D) x 9 ⅛"(H)		
Type / Finish	Under Cabinet Range Hood / Stainless Steel		
	Anti-Fingerprint with Luster		
Electrical	15 Amps at 120 Volts		
Certification	CSA Certified		
Warranty	2 Year Limited Warranty		



HDW2401SS 24" Pro Style Stainless Steel Dishwasher







Features:

Delayed Start (Pre-Programmed 1 - 24 hrs)

Multiple Filter System (Save water and energy with optimal performance)

Smart Wash System (Soil Sensor to help determine the cycle)

Four Spray Arms

Removable Utensil Basket

Detergent & Rinse Aid Dispenser

Specification:

Size Noise Level Load Capacity Product Dimension (W x D x H) (in) Product Weight Power Supply Rated Power Usage Power of Heating Element Inlet Water Temperature Minimum Water Feed Pressure System Outlet Hose Length Washing Performance Water Consumption Warranty Energy Saving Class At A++



24 inch Semi-built In Style 45db 48PCS / 20GP 24" x 24 ½" x 33 ½" 91lb (41kg) 120volts, 60Hz Wash motor 95W H eater 840W 120V / 840W 120V / 840W 120°F (49°C) 20 ~ 120 psi (138~ 828kPa) 59" 80 Plus Certified ≤ 13.31L (3.1gal) 2 Year Limited Warranty **CSA Certificated**



WINE COOLERS

32 5/16 inch

JC-116A2EQ Dual Zone 36 Bottle Wine Cooler



23 ¾ inch

26 🕺 inch

71 inch

Features	
Dual Temperature Zone Design	40°F - 65°F / 40°F - 65°F
Stainless Steel Door and Handle	White LED Interior Lights With Switch
Twelve (12) Chromed Metal Wine Racks	Blue LED Temperature Display (°C / °F)
Built-In or Freestanding Application	Blue LED Touch Pad Digital Control Readout
Tempered/Smoked Double Pane Glass Do	or
Specifications	
Model: JC-116A2EQ	Compressor-Powered Cooling
Brand: Thor Kitchen	Two (2) Interior Fans
Capacity: 36 Bottle	Refrigerant: R134a
Input Voltage: 115V/60Hz	100% HFC Free & FCKW (CFC) Free
Product Weight: 121 lbs.	Energy Efficient Design
CE, ETL, CB, RoHS Certified	Warranty: 2 Year Limited Warranty
Product Dimension (W x D x H) (in): 23 $\frac{1}{2}$ "	x 22 ½" x 32 ⁵ / ₁₆ "
	In the second
	and the second
The state of the s	23 ½ inch 22 ½ inch

≥ 22 ¾ inch

≥ 23 ¾ inch

JC-428B2EQ Dual Zone 156 Bottle Wine Cooler

≥ 32 9/16 inch



Features	
Dual Temperature Zone Design	40°F - 65°F / 40°F - 65°F
Reversible Door	White LED Interior Lights with Switch
15 Roll-Out Wooden Racks With Aluminum Trim	Blue LED Temperature Display
Built-In or Freestanding Application	Blue LED Touch Pad Digital Control Readout
Tempered/Smoked Double Pane Glass Door	Stainless steel door and handle
Built-In Lock For Extra Security	
Specifications	
Model: JC-428B2EQ	Compressor-Powered Cooling
Brand: Thor Kitchen	Two (2) Interior Fans
Capacity: 156 Bottle	Refrigerant: R134a
Input Voltage: 115V/60Hz	100% HFC & FCKW (CFC) Free
Weight: 231 lbs.	Energy Efficient Design
Weight: 231 lbs. CE, ETL, CB, RoHS Certified	Energy Efficient Design Warranty: 2 Year Limited Warranty

THORKITCHEN | 16

LRG3001U 30-Inch Professional Stainless Steel Gas Range

GAS RANGES 17





FEATURES			
Black Porcelain Drip Pan On Cook Top			
Black Porcelain Oven Interior			
Heavy Duty Continuous Cast Iron Cooking Grates			
Convection Fan			
Two (2) Halogen Oven Interior Lights			
Thermostatically Controlled Oven Heati	ng System		
CSA Certified ABS Black Control Knobs			
BURNER PERFORMANCE			
Total Number of Range Top Burners	5 Burners		
Left Front	18,000		
Left Rear	4,000		
Center (Oval)	9,000		
Right Front	8,000		
Right Rear	6,000		
OVEN PERFORMANCE			
Oven Capacity	4.55 Cu. Ft.		
Tube Stove Burner BTU	18,000		
Oven Broil Burner BTU	10,000		
TECHNICAL DETAILS			
Fuel Type	Natural Gas / LP (See Accessory)		
Electrical Requirements	120V		
Circuit Breaker (A)	15 or 20 A		
Frequency (Hz)	60 Hz		
DIMENSION & WEIGHT			
Product Dimension (W x D x H) (in)	30" x 26" x 35 ½"		
Required Cutout Size (W x D x H) (in)	30 1/8" x 24"-25" x 35 ½"-36 ½"		
Product Net Weight	200 lbs.		
ACCESSORIES (NOT INCLUDED)			
Liquid Propane Gas Conversion Kit			
High Altitude Conversion Kits for LP/Nat	tural Gas		
WARRANTY			
2 Voar Warranty On Parts and Labor			



REFRIGERATOR

HRF3601F

36 in. 4 Door Counter Depth French Door Freestanding Refrigerator with Automatic Ice Maker



CAPACITY				
Total Unit Gross Capacity	20.85 cu. ft.			
Refrigerator Gross Capacity	15.16 cu. ft			
Freezer Gross Capacity	5.69 cu. ft.			
FEATURES				
Counter Depth French Door				
2-Drawer Freezer Provides Better Organization				
A Full-Width Chiller Drawer Provides Flexible Storage				
Retractable Shelf Designed To Fit Taller Items With Ease				
Dual Cycle and Dual Air-Cooled Refrigeration	on System			
2 Large Humidity Controlled Fresh Food Dr	awers			
Automatic Ice-Maker				
TECHNICAL DETAILS				
Rated Current (A)	2.7 A			
Defrost Current (A)	3.5 A			
Volts (V)	115 V			
Frequency (Hz)	60 Hz			
Plug Type	120V-3 Prong			
Refrigerant	R134a, 6.35 oz.			
REFRIGERATOR				
Lighting	High-Efficiency LED			
Number of Shelves - Refrigerator	5			
Adjustable Shelves - Refrigerator	4 Half-Width			
Shelf Material - Refrigerator	Tempered Glass			
Type of Shelves - Refrigerator	Tempered Glass			
Gallon Storage Bins	4			
Humidity Control Drawer	2			
Defrost Process Freezer	Automatic			
Defrost Process Refrigerator	Frost-Free			
Ice Maker	Yes			
Water Filter	Yes			
Warranty				
2 year warranty on parts and labor				

